

**Overview** 

# **IPC**4 *compact 4-inch operator panel*

Spindle

## **Properties**

- LCD TFT operator panel
- 4.3" LCD color display 16:9 WQVGA
- Resolution 480 x 272
- Ethernet connection
- Compact and fan-less system design
- Linux operating system
- Individual visualization software for different monitoring systems available

### **Benefit**

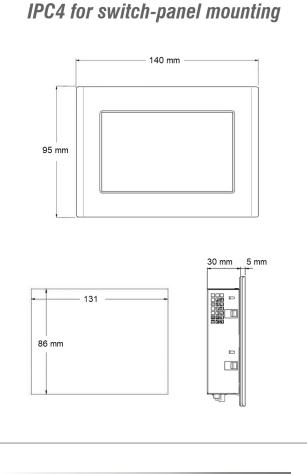
- · Qualified for switch-panel mounting and top or lateral assembly
- Easy-to-use and user-friendly operation
- · IP66 (front): water- and dustproof for difficult, dusty environments

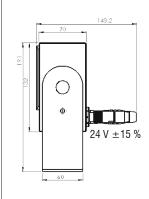


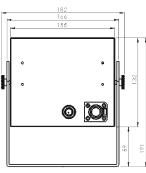
## IPC4 in housing EL-IPC

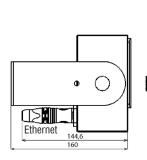
=600

HS=799









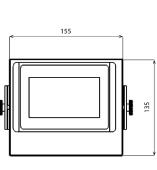


Illustration similar, example with visualization for GEMCMS

PART NUMBERS		
0830Z110029	IPC4 for switch-panel mounting	
0830Z110030	IPC4 in housing (IP65)	

TECHNICAL DATA		
	Product variant for switch-panel mounting	Product variant in housing
DIMENSIONS	see drawing on 1 <sup>st</sup> page	
WEIGHT	0.7 kg	1.9 kg
MATERIAL		
OPERATOR PANEL (FRONT)	Aluminum, OCA laminated	Aluminum, OCA laminated
OPERATOR PANEL (BODY)	Galvanized	sheet steel
HOUSING	_	Powder-coated sheet steel RAL 5017 FS fine grained
MOUNTING BRACKET	_	Powder-coated sheet steel RAL 5017 FS
STORAGE TEMPERATURE	-20 °C+60 °C	
OPERATING TEMPERATURE	0 °C	+50 °C
VOLTAGE SUPPLY	24 V ± 15 % (18- 32 V DC)	
CURRENT CONSUMPTION	max. 0.5 A	
ATMOSPH. REL. HUMIDITY	80%, without condensation	
DEGREE OF PROTECTION	IP66 (front)	
INSTALLATION	in switch-panel cut-out, mounting distance min. 50 mm to lateral panels and back panel	operator panel ready-mounted in housing for for top or lateral assemby
OPERATION, MONITOR	4.3" LCD TFT display 16:9 resistive touchscreen LED back light 480 x 272 pixels (WQVGA)	
VISUALIZATION SOFTWARE for GEMRO		

Software version 73.1.1

OMCZ0171011

# GEM CMS VISU-L Software version 67.0.7 (order separately) OCMZ0176007

VISUALIZATION SOFTWARE for GEMCMS

INTERFACE		
	Product variant for switch-panel mounting	Product variant in housing
1 x ETHERNET (ETH)	10/100 MBits	10/100 MBits (IP65)
1 x USB 2.0	on the rear side	in the housing

### SCOPE OF SUPPLY

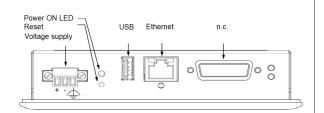
IPC4 operator panel	Housing with ready- mounted <b>IPC</b> 4 operator panel
24 V Connector	24 V Connector (IP65)*
Holding clips	ETH Connector (IP65)

SPECIFICATION FOR CONNECTOR 24 V DC (IP65)	Round cable, outer Ø 46 mm	
	AWG 18AWG 20	
*	RECONNINEINDED GABLE	min. 2 x 0.5 mm <sup>2</sup>

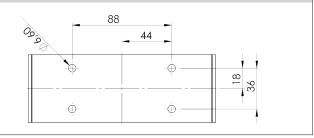
CONFORMITY

CE, UKCA

### CONNECTING SOCKETS IPC4



#### MOUNTING BRACKET – DRILLING PLAN





GEM RO VISU-L

(order separately)

For a full list of address locations, please consult the Marposs official website

ODN6AE0EN25 - Edition 01/2025 - Specifications are subject to modifications © Copyright 2010-2025 MARPOSS S.p.A. (Italy) - All rights reserved.

MARPOSS, 🚳 and Marposs product names/signs mentioned or shown herein are registered trademarks or trademarks of Marposs in the United States and other countries. The rights, if any, of third parties on trademarks or registered trademarks mentioned in this publication are acknowledged to the respective owners.

Marposs has an integrated system for Company quality, environmental and safety management, with ISO 9001, ISO 14001 and OHSAS 18001 certification.



Download the latest version of this document

